

900 WHEELER WAY LANGHORNE, PA











40' CLEAR HEIGHT

K-25.2 ESFR SPRINKLER SYSTEM

54' X 50' COLUMNS (60' SPEED BAY)

2,000 AMPS, 480 VOLT, 3-PHASE

OFFICE SPACE TO SUIT

31 TAILGATES FULLY EQUIPPED

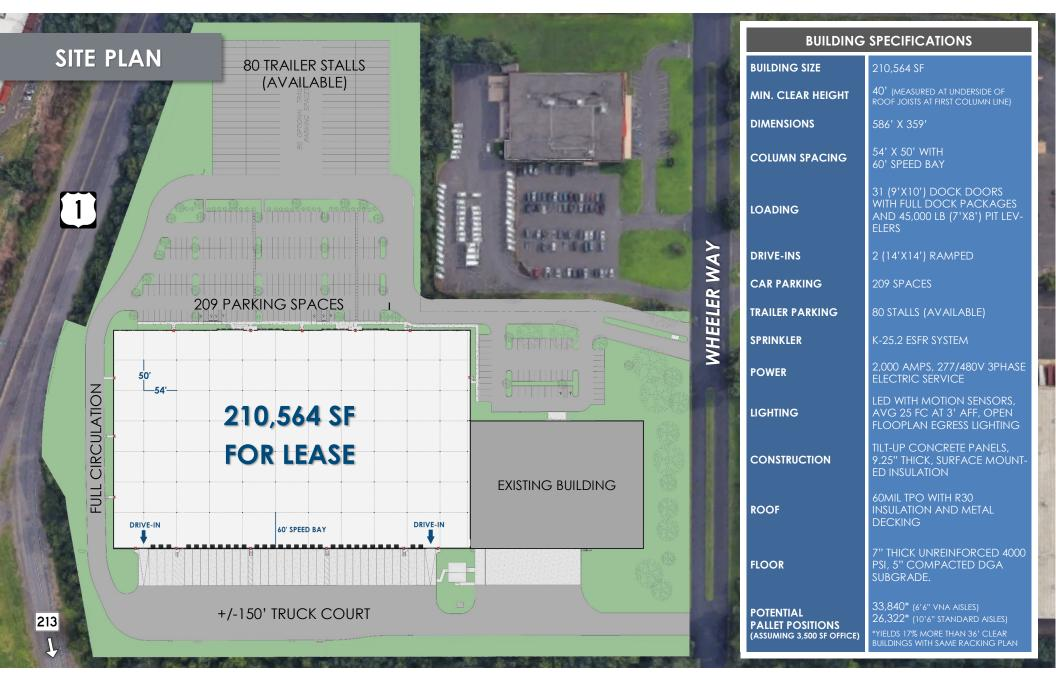
2 RAMPED DRIVE-IN DOORS

209 AUTOMOBILE PARKING SPACES

80 AVAILABLE TRAILER STALLS

150' TRUCK COURT DEPTH

LANGHORNE, PA



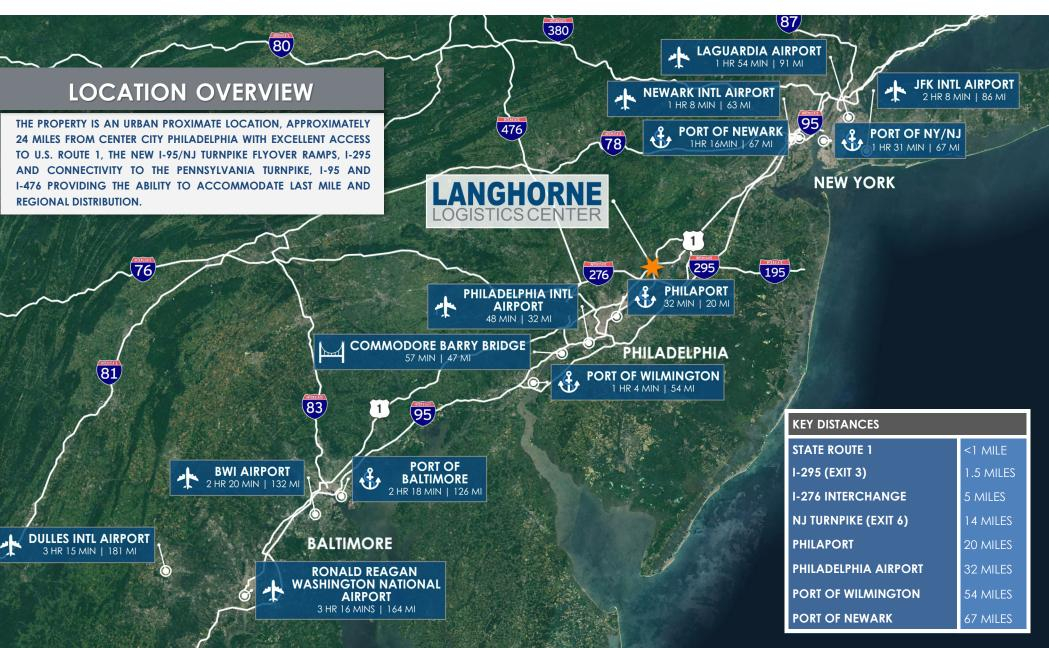






900 WHEELER WAY

LANGHORNE, PA



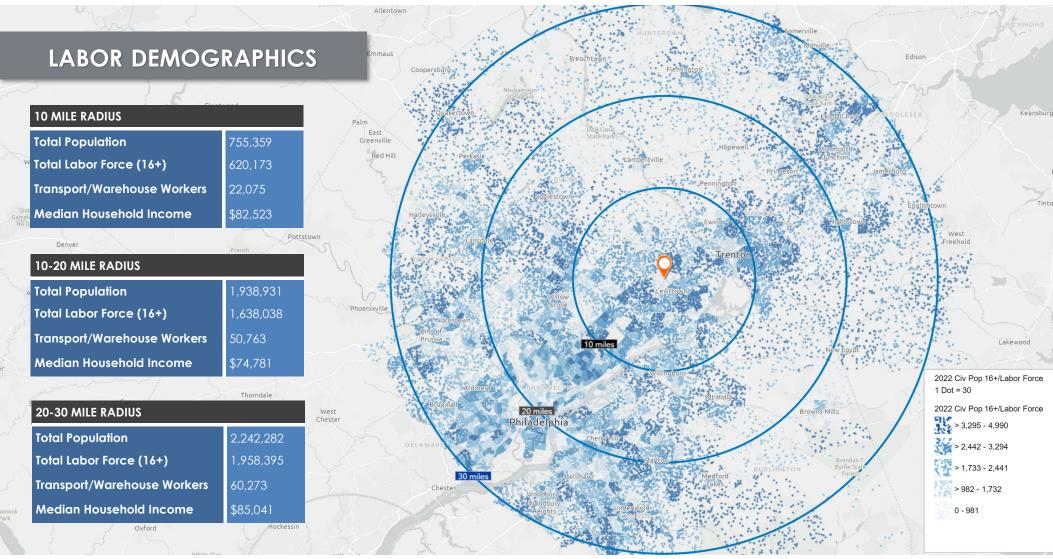






900 WHEELER WAY

ANGHORNE, PA



FOR MORE INFORMATION PLEASE CONTACT US

JASON FISCH

BROKER, VICE PRESIDENT - LEASING
GREEK REAL ESTATE PARTNERS
C: 732-258-3400
JASON.FISCH@GREEKREP.COM

PATRICK REISTROM

LEASING ASSOCIATE
GREEK REAL ESTATE PARTNERS
C: 732-609-5829
PATRICK.REISTROM@GREEKREP.COM







